

User's Manual

Roly Poly Learning Tree[™]



Dear Parent:

Ever notice the look on your baby's face when they learn something new through their own discovery? These self-accomplished moments are a parent's greatest reward. To help fulfill them, **VTech®** created the **Infant Learning**, series of toys.

These unique interactive learning toys directly respond to what children do naturally – play! Using innovative technology, these toys react to baby's interactions, making each play experience fun and unique as they learn age-appropriate concepts like first words, numbers, shapes, colors and music. More importantly, VTech®'s Infant Learning toys develop baby's mental and physical abilities by inspiring, engaging and teaching.

At VTech®, we know that a child has the ability to do great things.

That's why all of our electronic learning products are uniquely designed to develop a child's mind and allow them to learn to the best of their ability. We thank you for trusting VTech® with the important job of helping your child learn and grow!

Sincerely,

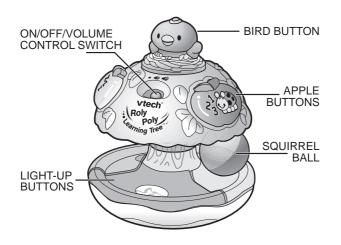
Your Friends at VTech®

To learn more about **Infant Learning**, and other **VTech®** toys, visit www.vtech.com

INTRODUCTION

Thank you for purchasing the VTech[®] Roly Poly Learning Tree™ learning toy.

The VTech® Roly Poly Learning Tree™ is a roly poly toy for toddlers 6 months and up. Toddlers will watch with delight as the rocking and rolling motion of the roly poly base makes the squirrel ball roll around the base of the tree. When the ball rolls over the light-up buttons, it will activate a variety of musical responses. The bird and apple buttons introduce colors, objects, sounds and numbers, while the light-up buttons identify colors and nature sounds.



INCLUDED IN THIS PACKAGE

- One VTech® Roly Poly Learning Tree™ learning toy
- One instruction manual

WARNING: All packing materials, such as tape, plastic sheets, wire ties and tags are not part of this toy, and should be discarded for your child's safety.

GETTING STARTED

BATTERY INSTALLATION

- 1. Make sure the unit is turned OFF.
- Locate the battery cover on the bottom of the unit. Use a screwdriver to loosen the screw.
- Install 2 new "AA" (UM-3/LR6) batteries following the diagram inside the battery box. (The use of new alkaline batteries is recommended for maximum performance.)
- 4. Replace the battery cover and tighten the screw to secure the battery cover.



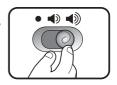
BATTERY NOTICE

- Install batteries correctly observing the polarity (+, -) signs to avoid leakage.
- · Do not mix old and new batteries.
- Do not use batteries of different types.
- Remove batteries from the equipment when the unit will not be used for an extended period of time.
- · Do not dispose of batteries in fire.
- Do not attempt to recharge ordinary batteries.
- The supply terminals are not to be short-circuited.

- Only batteries of the same and equivalent type as recommended are to be used.
- Do not mix alkaline, standard (carbon-zinc) or rechargeable (nickelcadmium) batteries.

WE DO NOT RECOMMEND THE USE OF RECHARGEABLE BATTERIES.

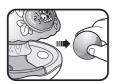
PRODUCT FEATURES

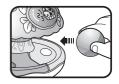


2. AUTOMATIC SHUT-OFF

To preserve battery life, the VTech® Roly Poly Learning Tree™ will automatically power-down after several seconds without input. The unit can be turned on again by pressing any button.

If for any reason the ball is removed from the track, please re-insert it to avoid losing it.





ACTIVITIES

- Slide the on/off/volume control switch to turn the unit on. You will hear a song followed by a chirping and a buzzing sound. The lights will flash with the sounds.
- Press the bird and apple buttons to learn about colors, objects and sounds.
 The red apple will also introduce numbers. The lights will flash with the sounds.





Press the light-up buttons to learn about colors and sounds. The corresponding light will flash with the sounds.



 Rock and roll the tree to activate the rolling ball. When the ball rolls over the buttons it will trigger a song or a random melody. The lights will flash with the sounds.



5. If there is no input to the unit after approximately ten seconds, you will hear a random phrase. After another ten seconds if there is still no input, you will hear a random sound effect. If there continues to be no input to the unit, it will automatically power-down.

MELODY LIST

- 1. Twinkle, Twinkle, Little Star
- 2. Au Claire de la Lune
- 3. Rock-A-Bye Baby
- 4. Mulberry Bush
- 5. Sailing
- 6. Row, Row, Row Your Boat

SUNG SONG LYRICS (to the tune of Ring Around the Rosy)

Ring around the tree top,

Wonder when the squirrel will stop?

Wibble, wobble,

He rolls away!

CARE & MAINTENANCE

- 1. Keep the unit clean by wiping it with a slightly damp cloth.
- Keep the unit out of direct sunlight and away from any direct heat source.
- 3. Remove the batteries when the unit will not be in use for an extended period of time.
- Do not drop the unit on hard surfaces and do not expose the unit to moisture or water.

TROUBLESHOOTING

If for some reason the program/activity stops working or malfunctions, please follow these steps:

- 1. Please turn the unit OFF.
- 2. Interrupt the power supply by removing the batteries.
- 3. Let the unit stand for a few minutes, then replace the batteries.
- 4. Turn the unit **ON**. The unit will now be ready to play again.
- If the product still does not work, replace with an entire set of new batteries.

If the problem persists, please call our Consumer Services Department at 1-800-521-2010 in the U.S. or 1-877-352-8697 in Canada, and a service representative will be happy to help you.

For information on this product warranty, please call **VTech®** at 1-800-521-2010 in the U.S. or 1-877-352-8697 in Canada.

IMPORTANT NOTE:

Creating and developing **Infant Learning** products is accompanied by a responsibility that we at **VTech®** take very seriously. We make every effort to ensure the accuracy of the information, which forms the value of our products. However, errors sometimes can occur. It is important for you to know that we stand behind our products and encourage you to call our Consumer Services Department at 1-800-521-2010 in the U.S. or 1-877-352-8697 in Canada, with any problems and/or suggestions that you might have. A service representative will be happy to help you.

Note:

This equipment has been tested and found to comply with the limits for a Class B digital device, pursuant to Part 15 of the FCC Rules. These limits are designed to provide reasonable protection against harmful interference in a residential installation. This equipment generates, uses and can radiate radio frequency energy and, if not installed and used in accordance with the instructions, may cause harmful interference to radio communications. However, there is no guarantee that interference will not occur in a particular installation. If this equipment does cause harmful interference to radio or television reception, which can be determined by turning the equipment off and on, the user is encouraged to try to correct the interference by one or more of the following measures:

- Reorient or relocate the receiving antenna
- Increase the separation between the equipment and receiver
- Connect the equipment into an outlet on a circuit different from that to which the receiver is connected
- Consult the dealer or an experienced radio/TV technician for help

THIS DEVICE COMPLIES WITH PART 15 OF THE FCC RULES. OPERATION IS SUBJECT TO THE FOLLOWING TWO CONDITIONS: (1) THIS DEVICE MAY NOT CAUSE HARMFUL INTERFERENCE, AND (2) THIS DEVICE MUST ACCEPT ANY INTERFERENCE RECEIVED, INCLUDING INTERFERENCE THAT MAY CAUSE UNDESIRED OPERATION.

THIS CLASS B DIGITAL APPARATUS COMPLIES WITH CANADIAN ICES-003.

CET APPAREIL NUMÉRIQUE DE LA CLASSE B EST CONFORME À LA NORME NMB-003 DU CANADA.